

Classroom Style

Rows of conference tables with chairs facing the front of the room (and the speaker), providing writing space for each person.

Application

This room set-up is ideal for note taking, meetings requiring multiple hand-outs or reference materials, or other tools such as laptop computers. This is a comfortable set-up for long sessions and allows refreshments to be placed within reach of each attendee.

Advantages

The presenter can see all the participants Accommodates large groups in less space

Disadvantages

Interaction is minimal, except amongst neighbours and towards the speaker Many participants are looking at the backs of other participants

Theatre Style

Chairs in rows facing a stage area, head table, or speaker (with no conference table).

Application

This is the most efficient set-up when the attendees will act as an audience. This set-up is not recommended for food events or if note taking is required.

Advantages

Good for large groups when reading/writing are not required

Disadvantages

Elevation changes needed for large groups No writing surface and minimal possibility for group interaction

U Shape

A series of conference tables set in the shape of the letter U, with chairs around the outside.

Application

This layout style is often used for committee meetings, training courses and discussion groups where there is a speaker, audio-visual presentation or other focal point.

Advantages

Good work space, good interaction between participants and with the speaker Suitable when audio-visual or speakers are involved, but focus is on the speaker

Disadvantages

Not ideal for larger group



Horseshoe Style Chairs in a wide part-circle, or horseshoe,

and with no tables.

Application

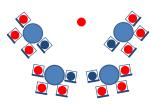
This layout removes the protective barriers of the tables and opens up the room to discussion

Advantages

Good for groups that wish to remove protocol and to create a more relaxing, sharing and contemplative atmosphere

Disadvantages

People may feel ill at ease if they are not accustomed to this kind of layout



Cabaret Style Chairs around tables in groups facing a screen or speaker

Application


This set-up is the most suitable for a training course or a workshop, when there will be interactive group work and discussion.

Advantages

Teamwork is encouraged, groups can switch around easily, there is good communication and participation

Disadvantages

Many organisations have not set up their room space in way that allows this configuration (due to the shape of the room or the tables)



Banquet Style Chairs around tables in groups facing a flipchart and a group facilitator

Application

This set-up is appropriate for workshops where teams are formed and work on organizational issues.

Advantages

Teamwork is encouraged, groups can switch around easily, there is good communication and participation

Disadvantages

Many organisations have not set up their room space in way that allows this configuration (due to the shape of the room or the tables)



Boardroom Style

A long table set up with chairs around the sides and a chair facing at least one end.

Application

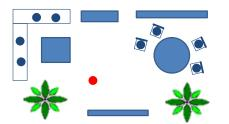
This layout is often used for Board of Directors meetings, committee meetings, and discussion groups.

Advantages

Good working atmosphere, discussion and interaction amongst participants

Disadvantages

Not ideal for audio-visual presentations, very unsatisfactory for speakers who tend to be excluded from the group discussions



Workshop Layout

The whole area is laid out in a fashion that is pleasurable and stimulating for teamwork

Application

A specially designed workshop room could massively increase productivity, when generating ideas, resolving issues and making decisions that involved expert opinion.

Advantages

Teamwork is encouraged, participants can feel relaxed and energized, there is good communication and engagement

Disadvantages

Many organisations have not realised that the environment in which people work can greatly affect productivity.